

# WEW Signicade Deluxe Change vous

## Change your sign often ... you can do it in seconds

- Change signs in seconds
  - "Quick-Change" feature, signs easily slide in and out
  - use Coroplast signs or other material 3/16" or less
- "Stay Tabs" assure sign stays securely in place
- No Maintenance
  - all plastic, use indoors and out
- No tape, Velcro<sup>®</sup>, or screws needed
  - eliminates fastener damage to signs
- Internally weight with sand
  - ballasting columns, add sand to each leg



- prevents over-extended sign faces

Our Patented

"Quick-Change" Feature

Now In

Our Premier Sign Stand



Patented slot design -just slide in a sign



"Stay Tabs" keep sign securely in place

Holds Two 24"W x 36"H Signs

### Signicade Deluxe

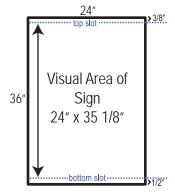
OUTSIDE DIMENSIONS: 46.375"H x 27.125"W x 3.125"D DIMENSIONS OF RECESSED SIGN AREA: 35.125"H x 24.5"W

WEIGHT: 20 lbs.

COLORS: White and Black, Custom Colors Available

**2 SIGNS PER FRAME** 

Holds Signs 24"W x 36"H (up to 3/16" thick)



#### Sand Ballasting Instructions



Sand Fill Holes

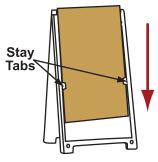
Each sign frame has four fill holes, two on each side of the frame.

Remove plug from fill hole and fill each hole with sand. 2.5 lbs. of sand per hole for a total of 10 lbs. per sign frame is recommended.

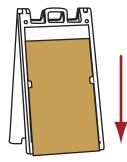
Play sand is suggested for ease of filling.

A funnel is provided with each sign frame purchased.

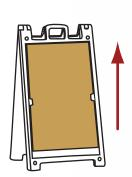
#### **Sign Insertion Instructions:**



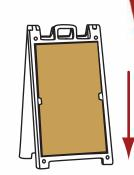
1. Slide sign down through the tabs



2. Slide through, pulling sign in front of bottom slot until sign hits the ground



3. Push sign up into top slot



4. Slide sign down into bottom slot

MADE IN THE USA

US PATENTS 7,337,569 4,298,186 4,974,815 4,624,210

#### PLA/FICADE® PRODUCT/

Slide in a Message Board...



or a Marker Board...





7700 Austin Avenue Skokie, IL 60077 phone (800) 772-0355 fax (847) 966-8074 www.plasticade.com

